1-9, 5-chome, Higashiyahata, Hiratsuka-city, Kanagawa, Japan

Spec. No. 8GS-060005

STANDARD SPECIFICATION

FOR

TV CAMERA CABLE(TV-OM-AMS)

(AWN21480)

1. Scope

This specification shall cover the following TV camera cables combined with optic -fibers.

TV-OM-AMS : TV camera cable for general use.

2. Constitution

Optical composite cables shall be constituted as follows;

For metal wire : 4 cores 20AWG

For data : 2 SM fibers

For metal wire : 2 cores 24AWG

3. Conditions

(1) Operating temp. Range : $-20^{\circ}\text{C} \sim +75^{\circ}\text{C}$

(2) Storage and transportation temp. Range : -40°C ~ +80°C

(3) Bending radius : Not less then 6 times of cable overall diameter

(4) Allowable tension strength : 700N

6. Inspection

Inspection shall be carried out on the following items in accordance with test method of 6.

(1) Appearance

(4) Dielectric strength

(2) Construction

(5) Insulation resistance

(3) Conductor resistance

(6) Transmission loss of optic fiber

7. Packing

Each length of the cables shall be wound on a reel or coiled into a bundle and suitably packaged so as not to be damaged in transportation.

8. Marking

8.1 Marking on cable

The followings information shall be indelibly marked at suitable intervals on the surface of cable.

- (1) Symbol (TV-OM-AMS)
- (2) Manufacturer's name and /or its mark
- (3) AWM style No. and temperature, voltage

8.2 Marking on package

The following information shall be suitably marked on the package.

- (1) Symbol (TV-OM-AMS)
- (2)Length and quantity

(3) Manufacturer's name and /or its mark

Attached table

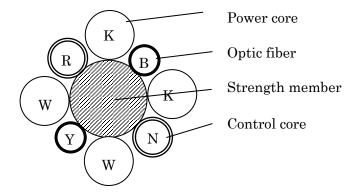
Symbol		TV-OM-AMS			
Kind of cores		Power	Control	Optic fiber	Strength member
No. of cores	No.	4	2	2	1
Size of conductor	AWG	20	24	-	-
Construction of conductor	No/mm	21/0.18	7/0.203	-	19/0.36
Diameter of mode field	μm	-	-	9.5 ± 1	-
Cladding diameter	μm	-	-	125±3	-
Approx. diameter of conductor	r mm	0.9	0.61	-	1.8
Nominal thickness of PE insulation mm		0.4	0.33	-	0.35
Approx. core diameter	mm	1.7	1.27	0.9 ± 0.05	2.5
Approx. thickness of tin-coated annealed copper braid mm		0.3			
Nominal thickness of anti-injury Sheath mm		1.2			
Approx. overall diameter	mm	9.2±0.3			
Approx. net weight	g/m	120			
Max. conductor resistance (20°C)	Ω/km	37.5	113	-	To be Conducted
AC withstanding voltage	V/1min	1,750	1,750	-	-
Min. insulation resistance (room temp.)	MΩkm	10,000	10,000	-	-

Core identification

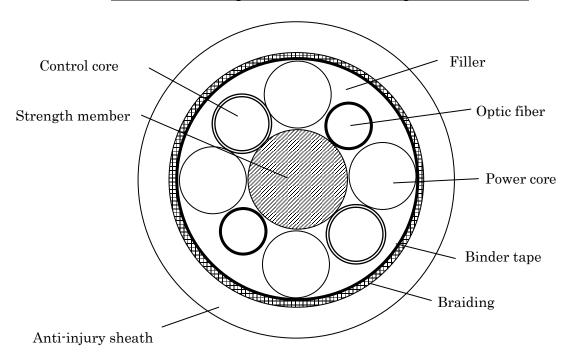
K: Black

W: White(natural)

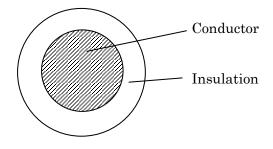
R : Red N : Gray B : Blue Y : Yellow



Attached drawing Cross section drawing of TV-OM-AMS



Cross section drawing of power core, control core and strength member



Cross section drawing of optic fiber

